

Agilent Technologies 1000 Series Portable Oscilloscopes

Data Sheet

Engineered to give you more scope than you thought you could afford



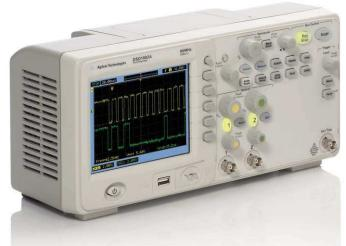


More scope than you thought you could afford

Agilent's new 1000 Series oscilloscopes deliver the performance and features you expect in a big scope — and the portability and low price you require in a small one. We've redefined the economy scope by giving you more: more signal viewing, more capabilities and more productivity.



Weighing less than 7 pounds with a small footprint, the 1000 Series can go anywhere with ease.





All 1000 Series models feature a maximum sample rate of 2 GSa/s and a maximum memory depth of 20 kpts.

2-c	hannel	l model

DS01002A	60 MHz
DS01012A	100 MHz
DS01022A	200 MHz

4-channel model

DS01004A	60 MHz
DS01014A	100 MHz
DS01024A	200 MHz

Whether your job is designing products in R&D, teaching the next generation in education, or testing in manufacturing or service, the new 1000 Series oscilloscopes can help get it done with confidence.

R&D



Figure 1. Features normally only found on much higher priced scopes equip the 1000 Series to be a powerful choice for R&D applications.

Education



Figure 2. Economical prices make the 1000 Series ideal for teaching basic scientific and engineering measurements at lab stations in schools and universities.

Manufacturing



Figure 3. Standard go/no-go mask testing is just one of the reasons manufacturing and service test demand 1000 Series solutions.

For more information, visit www.agilent.com/find/DS01000A

More signal viewing

See more of your signal, more of the time:

- 20 kpts memory per channel, up to 8 times more than competitive scopes, means you can see more time and more detail on your signal
- A 5.7-inch diagonal color QVGA TFT LCD gives you a noticeably brighter and crisper waveform display
- A wider viewing angle lets you see the display even when you're not right in front of the unit
- True zoom mode means you can see the big picture and the details at the same time
- Optionally switch off the menu display for almost 25% more viewing area



Figure 4. The bright, crisp display on the 1000 Series oscilloscope and its wide viewing angle let you quickly identify your signal activity.

Capture long time periods with high resolution

All 1000 Series models provide up to 20 kpts per channel of convenient acquisition memory standard. The scope will maintain high-resolution acquisitions even at slower timebase settings so you can see the details on your signals.

See your signals more clearly

Every 1000 Series scope incorporates a bright, crisp LCD color display (300 cd/ m^2). You can quickly view your signal from almost any angle. Unlike conventional scopes that always require menus to be on, the entire 5.7-inch diagonal screen is available for waveform display as needed.

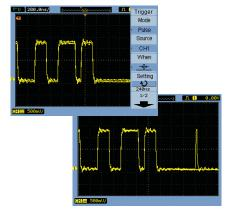


Figure 5. Turning off the menu gives almost 25% more viewing area for your signals.

True Zoom mode for signal details and context

Dual display and True Zoom shows your entire signal and zoomed in waveform details at the same time.

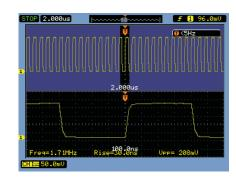


Figure 6. With True Zoom mode you can view a long record and the details of a zoom window simultaneously.

More capabilities

Feel like you're using a much higher-priced scope:

- 23 automatic measurements give you quick access to powerful functions
- Unique to its class, sequence mode allows easy debug with waveform recording, playback and storage
- · Selectable band pass filtering eliminates unwanted signals
- · Advanced triggering makes it simple to capture and view elusive signals

23 automatic measurements

All 1000 Series scopes come equipped with 23 automatic voltage, time and frequency measurements. Press the Measure key to bring up the three you use most often or display all single-channel measurements on the screen simultaneously.

Sequence mode for easier debug

Record up to 1000 occurrences of a trigger event and then play them back to easily spot glitches or other anomalies for further examination. Store the waveforms to internal or external memory (USB flash drive).

Digital filtering on waveforms

Apply a real-time digital filter of your choice to the source waveform to eliminate unwanted frequencies from your display. Digital filtering selections include low-pass, high-pass, bandpass and band-reject filters. Frequency limits are selectable between 250 Hz and the full bandwidth of your oscilloscope.

Advanced triggering

Triggering options for the 1000 Series include edge, pulse width, composite video, pattern and alternate channel trigger modes. These modes ensure that you can capture and view hard-to-find signal conditions.

Remote programming

For remote instrument control over the built-in USB interface, utilize Agilent's I/O library or National Instrument's instrument drivers for the 1000 Series scope in your application. The drivers take full advantage of industry-accepted standards and are compatible with many application development environments, such as Agilent VEE Pro, MATLAB, National Instrument's LabView and LabWindows/CVI.

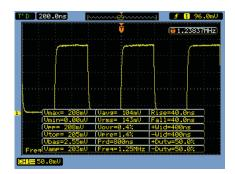


Figure 7. Display all single-channel measurements on screen simultaneously.

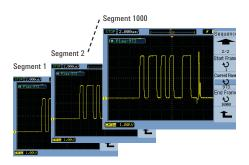


Figure 8. Use sequence mode to record up to 1000 triggers and review in playback mode for anomalies.

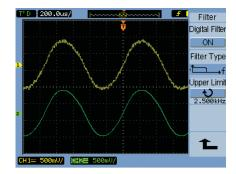


Figure 9. Apply a low-pass digital filter to transform the noisy waveform on channel 1 (yellow) into the clean waveform on channel 2 (green).

More productivity

Master the scope and get more answers in less time:

- Go/no-go mask testing automatically detects waveforms that deviate from the standard you set
- · Waveform math and FFT functions give you information instantly
- Graphical user interface, built-in help system, front panel overlay, and user's manuals are available in your choice of 11 languages
- · Autoscale puts your signals on screen with the touch of a button
- Built-in USB host and device ports, plus free IntuiLink software support PC connectivity and documentation
- Store setups and waveforms in internal memory or on an external USB flash drive
- · Standard 3 year warranty means your scope will be available when you need it.

Make fast go/no-go decisions

Automatic pass/fail mask testing comes as a standard feature on all 1000 Series scopes. Acquire a "golden" waveform and define tolerance limits to create a test envelope. Incoming signals will be compared to the allowable range and quickly flagged as pass or fail. This is ideal for manufacturing or service where you need to make decisions quickly.

Waveform math and FFT

Standard math functions include addition, subtraction or multiplication of any two input channels and Fast Fourier Transform (FFT) with four user-selectable windows (Rectangle, Hanning, Hamming and Blackman).

Multi-language interface

Operate the oscilloscope in the language most familiar to you. The built-in help system, graphical user interface, optional front panel overlays and user's manual are available in eleven languages. Choose from: English, Japanese, simplified Chinese, traditional Chinese, Korean, German, French, Spanish, Russian, Portuguese, and Italian.

Autoscale

Quickly display any active signals and automatically set the vertical, horizontal and trigger controls for optimal viewing with the press of the autoscale button. (This feature can be disabled or enabled for education customers).

Connectivity

Built-in USB host and device ports and free IntuiLink software make documentation and PC connectivity easy. Store waveforms and setups to a USB flash drive, easily update scope firmware and print to any PictBridge compatible printer.

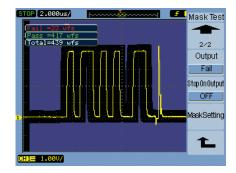


Figure 10. Mask testing provides a quick pass/fail comparison of an incoming signal to a test envelope you define.

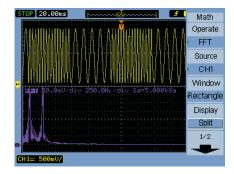


Figure 11. Built-in FFT enables easy spectral analysis on the time-domain signal.



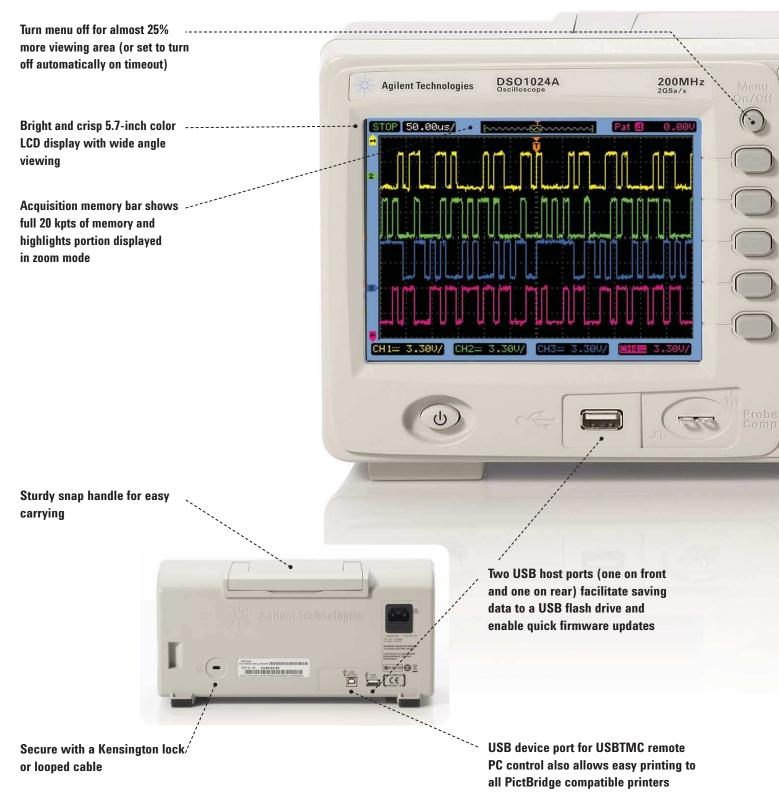
Figure 12. Choose from 11 different languages for oscilloscope interface and help.

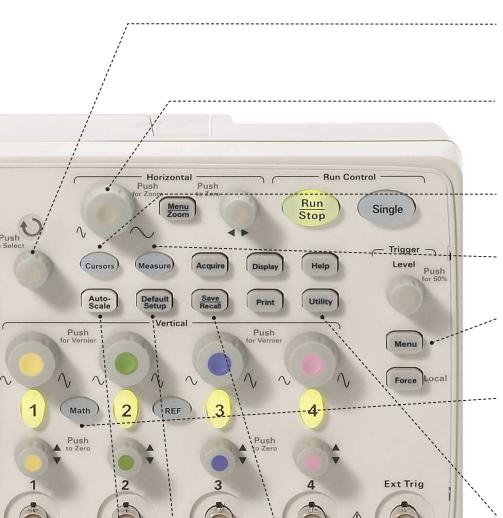


Agilent 1000 Series portable oscilloscopes:

Engineered to give you more scope than you thought you could afford

More signal viewing





More capabilities

User-friendly menu facilitates access to advanced features like mask test, sequence mode, and digital filtering

Push-button knobs enhance usability, for example, the Main/Zoom knob zooms in on a particular section of waveform. Push to toggle zoom on and off.

Measurement cursors can be placed manually or automatically

23 automatic measurements with a "measure all" feature

Comprehensive trigger functions including edge, pulse width, pattern, composite video and alternate channel

Four math functions for quick display: +, -, x, FFT

More productivity

Multi-language interface support and online help for 11 languages

Save up to 10 setups and waveform memories internally

Default setup quickly returns the scope to a known starting point

AutoScale to get your signal on screen fast with vertical, horizontal, and trigger controls automatically adjusted for best signal display

Performance characteristics

DS01002A, DS01004A : DC to 60 MHz DS01012A, DS01014A : DC to 100 MHz DS01022A, DS01024A : DC to 200 MHz	
2 GSa/sec half channel³, 1 GSa/sec each channel	
20 kpts half channel ³ , 10 kpts each channel	
DS01002A, DS01012A, DS01022A : 2 channels DS01004A, DS01014A, DS01024A : 4 channels	
8 bits	
2 mV/div to 10 V/div	
2 mV/div to 5 mV/div: ± 4.0% full scale 10 mV/div to 5 V/div: ± 3.0% full scale	
Vertical expand	
CAT I 300 Vrms, 400 Vpk; transient overvoltage 1.6kVpk	
±6 div	
DS0102xA: 1 nsec/div to 50 sec/div DS0101xA : 2 nsec/div to 50 sec/div DS0100xA : 5 nsec/div to 50 sec/div	
20 MHz	
Main (Y-T), XY, delayed zoom and roll	
DC, AC and ground	
1 M Ω ±1% in parallel with 18 pF ± 3 pF	
\pm 50 ppm from 0 °C to 30 °C, \pm 50 ppm + 2 ppm per °C from 30 °C to 45 °C + 5 ppm × (years since manufacture)	

¹ Denotes warranted specifications, all others are typical. Specifications are valid after a 30-minute warm-up period and ±10°C from firmware calibration temperature.

^{2 20} MHz (when vertical scale is set to < 5 mV)

³ Half channel is when only one channel of channel pair 1-2 or 3-4 is turned on.

Performance characteristics

Acquisition modes		
Normal	Displays sampled data directly to the screen in real time	
Averaging	Selectable from 2, 4, 8,16, 32, 64, 128 or 256	
Sequence	Selectable 1 to 1,000 acquisition frames can be recorded, played back and stored in the scope memory or external USB memory	
Peak detect	Captures high-frequency glitches as narrow as 10 nsec when viewing signals at slow sweep speeds (slower than 5 μ sec/div)	
Roll	Waveform display rolls from left to right. Minimum horizontal scale setting is 50 msec/div.	
Interpolation	Sinx/x	
Trigger coupling	AC, DC, LF reject	
Trigger modes		
Force	Triggers immediately when front panel button is pressed	
Edge	Triggers on the positive or negative slope on any channel	
•		
Video	Triggers on NTSC, PAL or SECAM video signals	
Pulse width	Triggers on pulse width greater than, equal to or less than a specific time limit, ranging from 20 nsec to 10 sec	
Alternate	Triggers on two non-synchronized active channels	
Trigger source	2-channel models: Ch 1, 2, Ext, Ext/5, AC Line (edge only) 4-channel models: Ch 1, 2, 3, 4, Ext, Ext/5, AC Line (edge only)	
	4-Chainlet models. Cit 1, 2, 3, 4, Ext, Ext/ 5, AC Line (edge only)	
Trigger sensitivity ¹	≥5 mV/div: 1 div from DC to 10 MHz, 1.5 div from 10 MHz to full bandwidth <5 mV/div: 1 div from DC to 10 MHz, 1.5 div from 10 MHz to 20 MHz	
Cursor measurement	Manual, track waveform or automatic measurement selections. Manual and track waveform selections provide readout of Horizontal (X, Δ X, $1/\Delta$ Y) and Vertical (Y, Δ Y)	
Auto measurement		
Voltage	Maximum, minimum, peak-to-peak, top, base, amplitude, average, RMS, overshoot, preshoot	
Time	Period, frequency, rise time, fall time, + width, - width, +duty cycle, -duty cycle, delay A>B (rising edge),	
11110	delay A>B (falling edge), phase A>B (rising edge) and phase A>B (falling edge)	
Counter	Integrated 6-digit frequency counter on any channel. Counts up to the scope's bandwidth (200 MHz max)	
Display all measurements	Mode to display all single-channel automatic measurements simultaneously on the display	
Math functions	A+B, A-B, AxB, FFT	
	Source channel selection for A and B can be any combination of oscilloscope channels 1 and 2	
	(or 3 and 4 on DS01xx4A).	
AutoScale	Finds and displays all active channels, sets edge trigger modes on highest numbered channels, sets vertica	
	sensitivity on channels, time base to display ~2 periods. Requires minimum voltage >20 mVpp, 1% duty	
	cycle and minimum frequency >50 Hz	
Display	5.7 inch diagonal color QVGA TFT LCD display with 300 cd/m² backlight intensity	
Display persistence	OFF, Infinite	
Display types	Dots, Vectors	
Waveform update rate	400 waveforms/sec	
Save/Recall internal	10 setups and 10 waveforms can be saved and recalled using internal non-volatile memory locations. 1 reference waveform can be saved and recalled using an internal volatile memory location for visual comparisons.	
Save/Recall external	Setups: STP saved and recalled	
	Waveforms: WFM saved and recalled, CSV saved	
	Reference waveforms: REF saved and recalled for visual comparisons	
	Images: 8-bit BMP, 24-bit BMP, PNG saved	
	IMAGES A-OH BIME 74-OH BIME PING SAVEO	

¹ Denotes warranted specifications, all others are typical. Specifications are valid after a 30-minute warm-up period and ±10°C from firmware calibration temperature.

Performance characteristics

Standard ports	USB 2.0-compliant host ports on front and rear panel compatible with full-speed USB flash drives, USB device port for USBTMC remote PC control
Max transfer rate	USB 2.0 full-speed up to 12 Mb/sec
USB flash drive compatibility	Most FAT formatted <2 GB or FAT32 formatted <32 GB flash drives
Printer compatibility	PictBridge-compliant printers via USB device port

General characteristics

Physical size	12.78" W x 6.21" H x 5.08" D (32.46 cm W x 15.78 cm H x 12.92 cm D)	
Weight	Net: 3.03 kgs (6.68 lbs) Shipping: 4.87 kgs (10.74 lbs)	
Probe comp output	Frequency ~1 kHz; Amplitude ~3 V	
Kensington lock	Connection on rear panel for security – a notch built into the chassis for cable loop locking mechanism	

Power requirements

Line range	100-240 VAC, 50/60 Hz ± 10%
Power usage	~60 W max

Environmental characteristics

Ambient temperature	Operating 0°C to +40°C; non-operating -20°C to +60°C
Humidity	Operating 90% RH at 40°C for 24 hr; non-operating 60% RH at 60°C for 24 hr
Altitude	Operating to 4,400 m (15,000 ft); non-operating to 15,000 m (49,213 ft)
Vibration	Agilent class GP and MIL-PRF-28800F; class 3 random
Shock	Agilent class GP and MIL-PRF-28800F
Pollution degree ²	Normally only dry non-conductive pollution occurs. Occasionally a temporary conductivity caused by condensation must be expected.
Indoor use	Rated for indoor use only

Ordering information

Model number	Description
DS01002A	60 MHz 2-ch DSO
DS01004A	60 MHz 4-ch DSO
DS01012A	100 MHz 2-ch DSO
DS01014A	100 MHz 4-ch DSO
DS01022A	200 MHz 2-ch DSO
DS01024A	200 MHz 4-ch DS0

Accessories included:

- · Documentation CD
- Localized front panel overlay (if language option other than English is chosen)
- Power cord
- 10:1 passive probe for each input channel (2 or 4)

Optional accessories:

- N2738A Soft carrying case for 1000 Series
- N2739A Rackmount kit for 1000 Series
- N2740A Education training kit for 1000 Series (includes training board, USB cable and manual)
- U3000A Electronic instrument training kit

Recommended probes

- N2862A 150 MHz 10:1 passive probe (standard with 60 MHz/100 MHz models)
- N2863A 300 MHz 10:1 passive probe (standard with 200 MHz models)
- 10070C 20 MHz 1:1 passive probe
- 10076A 250 MHz, 100:1, 4 kV passive probe
- N2771A 50 MHz, 1000:1, 30 kV passive probe
- N2772A 20 MHz, 1.2 kV differential probe (requires 9V battery or N2773A power adapter)
- 1146A -- 100 kHz, 100A AC/DC current probe (requires 9V battery)

Software and drivers

 IntuiLink toolbar connectivity software. Downloadable free from www.agilent.com/find/intuilink



Soft carrying case for 1000 Series



Rackmount kit for 1000 Series



Education training kit for 1000 Series.



Electronic instrument training kit.



Agilent Email Updates

www.agilent.com/find/emailupdates

Get the latest information on the products and applications you select.



Agilent Direct

www.agilent.com/find/agilentdirect

Quickly choose and use your test equipment solutions with confidence.

Agilent Open

www.agilent.com/find/open

Agilent Open simplifies the process of connecting and programming test systems to help engineers design, validate and manufacture electronic products. Agilent offers open connectivity for a broad range of system-ready instruments, open industry software, PC-standard I/O and global support, which are combined to more easily integrate test system development.

LXI

www.lxistandard.org

LXI is the LAN-based successor to GPIB, providing faster, more efficient connectivity. Agilent is a founding member of the LXI consortium.

Remove all doubt

Our repair and calibration services will get your equipment back to you, performing like new, when promised. You will get full value out of your Agilent equipment throughout its lifetime. Your equipment will be serviced by Agilent-trained technicians using the latest factory calibration procedures, automated repair diagnostics and genuine parts. You will always have the utmost confidence in your measurements.

Agilent offers a wide range of additional expert test and measurement services for your equipment, including initial start-up assistance, onsite education and training, as well as design, system integration, and project management.

For more information on repair and calibration services, go to:

www.agilent.com/find/removealldoubt

www.agilent.com

www.agilent.com/find/1000

For more information on Agilent Technologies' products, applications or services, please contact your local Agilent office. The complete list is available at:

www.agilent.com/find/contactus

Americas

Canada	(877) 894-4414
Latin America	305 269 7500
United States	(800) 829-4444

Asia Pacific

Australia	1 800 629 485
China	800 810 0189
Hong Kong	800 938 693
India	1 800 112 929
Japan	0120 (421) 345
Korea	080 769 0800
Malaysia	1 800 888 848
Singapore	1 800 375 8100
Taiwan	0800 047 866
Thailand	1 800 226 008

Europe & Middle East

Austria	01 36027 71571
Belgium	32 (0) 2 404 93 40
Denmark	45 70 13 15 15
Finland	358 (0) 10 855 2100
France	0825 010 700
Germany	07031 464 6333
Ireland	1890 924 204
Israel	972-3-9288-504/544
Italy	39 02 92 60 8484
Netherlands	31 (0) 20 547 2111
Spain	34 (91) 631 3300
Sweden	0200-88 22 55
Switzerland	0800 80 53 53
United Kingdom	44 (0) 118 9276201
Other European Countries:	

Other European Countries: www.agilent.com/find/contactus

Revised: October 1, 2008

Product specifications and descriptions in this document subject to change without notice.

© Agilent Technologies, Inc. 2009 Printed in USA, June 1, 2009 5989-9368EN

